National Institute for Health and Care Excellence

Version 1.0 Pre-consultation

Pancreatic Cancer in adults:

diagnosis and management

Appendix J
Risk of Bias Summaries
31 July 2017

Draft for Consultation

Developed by the National Guideline Alliance, hosted by the Royal College of Obstetricians and Gynaecologist

Disclaimer

The recommendations in this guideline represent the view of NICE, arrived at after careful consideration of the evidence available. When exercising their judgement, professionals are expected to take this guideline fully into account, alongside the individual needs, preferences and values of their patients or service users. The recommendations in this guideline are not mandatory and the guideline does not override the responsibility of healthcare professionals to make decisions appropriate to the circumstances of the individual patient, in consultation with the patient and/or their carer or guardian.

Local commissioners and/or providers have a responsibility to enable the guideline to be applied when individual health professionals and their patients or service users wish to use it. They should do so in the context of local and national priorities for funding and developing services, and in light of their duties to have due regard to the need to eliminate unlawful discrimination, to advance equality of opportunity and to reduce health inequalities. Nothing in this guideline should be interpreted in a way that would be inconsistent with compliance with those duties.

NICE guidelines cover health and care in England. Decisions on how they apply in other UK countries are made by ministers in the Welsh Government, Scottish Government, and Northern Ireland Executive. All NICE guidance is subject to regular review and may be updated or withdrawn.

Copyright

National Institute for Health and Care Excellence 2017. All rights reserved

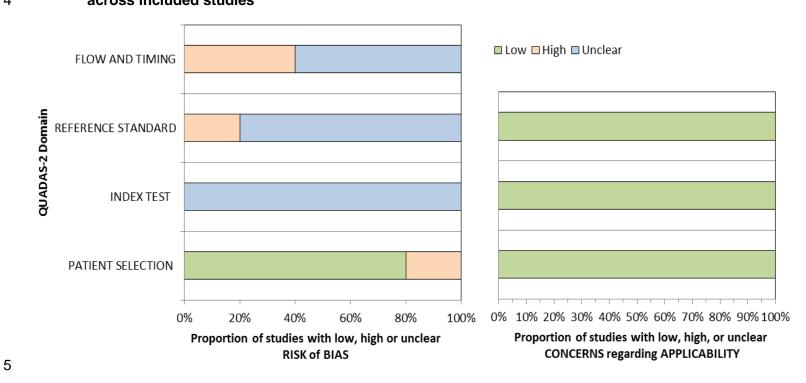
Contents

Appendix J:	Risk of bias summaries	. 5
J.1 Pe	eople with jaundice	. 5
J.2 Pe	eople without jaundice but with a pancreatic abnormality	. 7
J.3 Pa	ancreatic Cysts	. 9
J.4 Pe	eople with inherited high risk of pancreatic cancer	12
J.5 Sta	aging	14

Appendix J:Risk of bias summaries

J.12 People with jaundice

3 Figure 1: Risk of bias and applicability concerns graph: review authors' judgements about each domain presented as percentages across included studies



6 Table 1: Risk of bias and applicability concerns summary: review authors' judgements about each domain for each included study

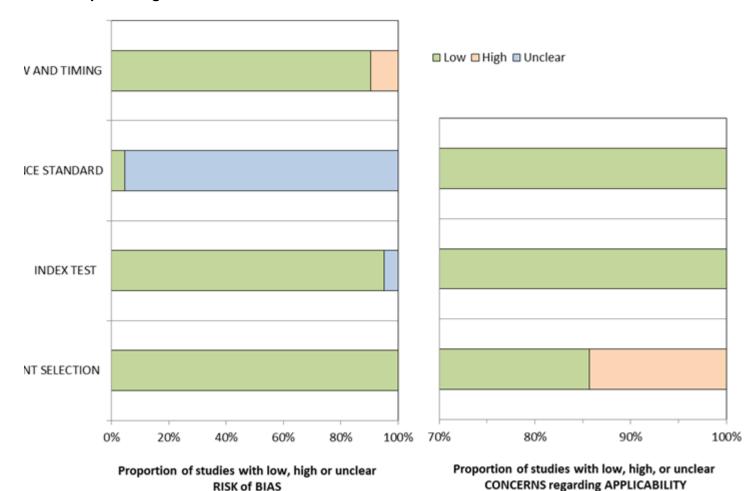
		OF BIAS	APPLICABILITYa				
Study	PATIENT SELECTION	INDEX TEST	REFERENCE STANDARD	FLOW AND TIMING	PATIENT SELECTION	INDEX TEST	REFERENCE STANDARD
Agarwal 2004	Low	Unclear	Unclear	Unclear	Low	Low	Low

	RISK OF BIAS				APPLICABILITYa			
Study	PATIENT SELECTION	INDEX TEST	REFERENCE STANDARD	FLOW AND TIMING	PATIENT SELECTION	INDEX TEST	REFERENCE STANDARD	
Kim 2014	Low	Unclear	High	High	Low	Low	Low	
Oppong 2010	Low	Unclear	Unclear	Unclear	Low	Low	Low	
Ross 2008	High	Unclear	Unclear	High	Low	Low	Low	
Tummala 2013	Low	Unclear	Unclear	Unclear	Low	Low	Low	

¹ Notes: a, these items were used to evaluate indirectness.

J.21 People without jaundice but with a pancreatic abnormality

2 Figure 2: QUADAS-2 Risk of bias and applicability concerns graph: review authors' judgements about each domain presented as percentages across included studies



1 Table 2: QUADAS-2 Risk of bias and applicability concerns summary: review authors' judgements about each domain for each included study

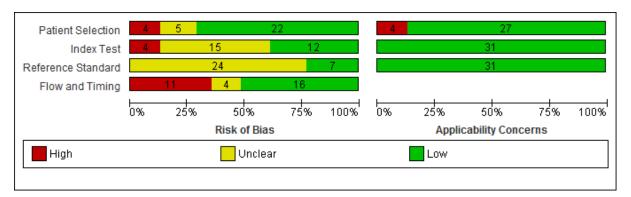
		RISK	OF BIAS		APPLICABILITY	′a	
Study	PATIENT SELECTION	INDEX TEST	REFERENCE STANDARD	FLOW AND TIMING	PATIENT SELECTION	INDEX TEST	REFERENCE STANDARD
Bang 2012	Low	Low	Unclear	Low	Low	Low	Low
Bournet 2015	Low	Low	Unclear	Low	Low	Low	Low
Bournet 2009	Low	Low	Unclear	Low	Low	Low	Low
Fabbri 2011	Low	Low	Unclear	High	Low	Low	Low
Fritscher-Ravens 2002	Low	Low	Unclear	Low	Low	Low	Low
Harewood 2002	Low	Low	Unclear	Low	Low	Low	Low
Hikichi 2009	Low	Low	Unclear	Low	Low	Low	Low
Iglesias-Garcia 2007	Low	Low	Unclear	Low	Low	Low	Low
Kliment 2010	Low	Low	Unclear	Low	Low	Low	Low
Krishna 2009	Low	Low	Unclear	Low	High	Low	Low
Lee 2014	Low	Low	Unclear	Low	Low	Low	Low
Mishra 2006	Low	Low	Unclear	Low	High	Low	Low
Ramesh 2015	Low	Low	Unclear	Low	Low	Low	Low
Seicean 2016	Low	Low	Low	Low	Low	Low	Low
Strand 2014	Low	Unclear	Unclear	Low	High	Low	Low
Tamm 2007	Low	Low	Unclear	Low	Low	Low	Low
Touchefeu 2009	Low	Low	Unclear	High	Low	Low	Low
Wakatsuki 2005	Low	Low	Unclear	Low	Low	Low	Low
Wittman 2006	Low	Low	Unclear	Low	Low	Low	Low
Yang 2015	Low	Low	Unclear	Low	Low	Low	Low
Yusuf 2009	Low	Low	Unclear	Low	Low	Low	Low

³ Notes: a, these items were used to evaluate indirectness.

J.3¹ Pancreatic Cysts

2 Figure 3: Risk of bias and applicability concerns graph: review authors' judgements about each domain presented as percentages

3 across included studies

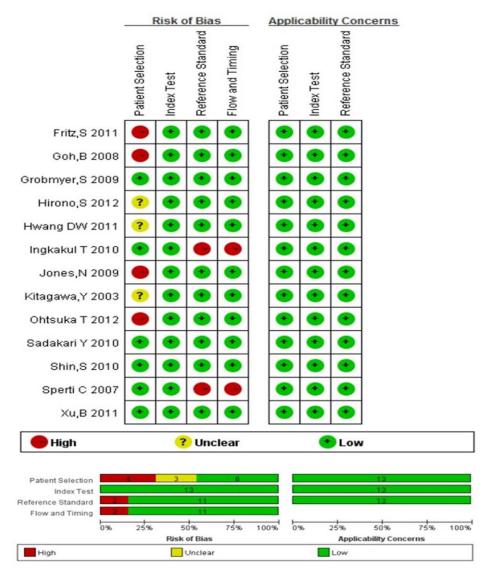


4

1 Figure 4: Risk of bias and applicability concerns summary: review authors' judgements about each domain for each included study

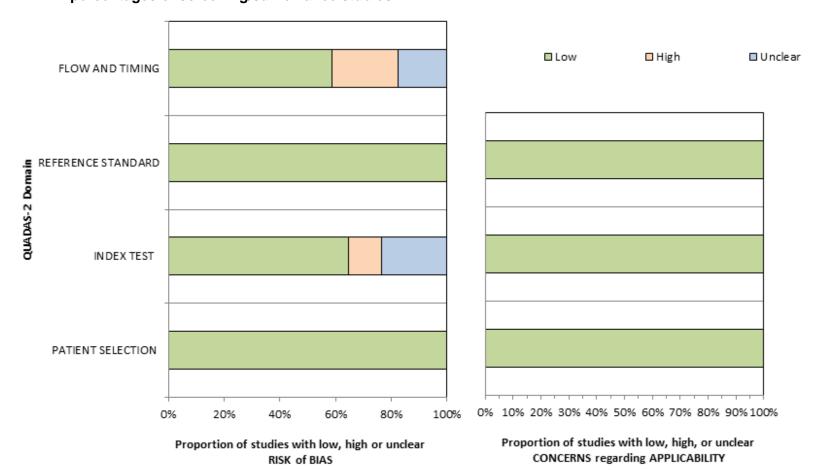


1 Figure 5: Risk of bias and applicability concerns summary: review authors' judgements (Cao 2016) about each domain for each included study (n=13)



J.41 People with inherited high risk of pancreatic cancer

2 Figure 6: QUADAS-2 Risk of bias and applicability concerns graph: review authors' judgements about each domain presented as percentages of screening/surveillance studies

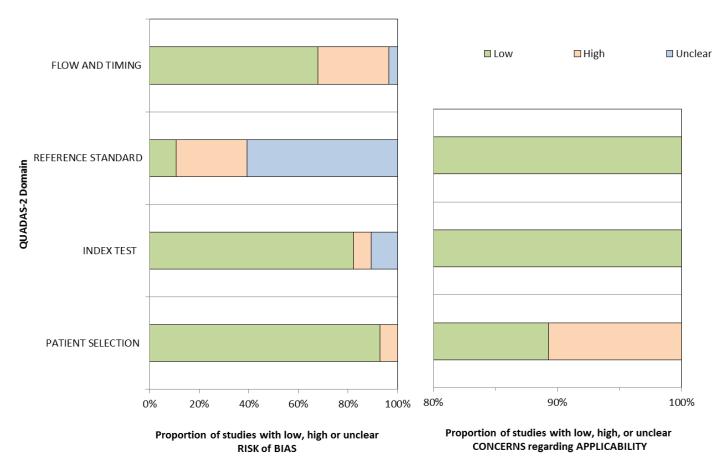


1 Table 3: QUADAS-2 Summary of risk of bias and applicability concerns: review authors' judgements about each domain for each included study

		RISK	OF BIAS	APPLICABILITY			
Study	PATIENT SELECTION	INDEX TEST	REFERENCE STANDARD	FLOW AND TIMING	PATIENT SELECTION	INDEX TEST	REFERENCE STANDARD
Al-Sukhni 2012	Low	Low	Low	High	Low	Low	Low
Bartsch 2016	Low	High	Low	Low	Low	Low	Low
Canto 2006	Low	Low	Low	Low	Low	Low	Low
Canto 2004	Low	Low	Low	Low	Low	Low	Low
Canto 2012	Low	Unclear	Low	Unclear	Low	Low	Low
Chang 2017	Low	Low	Low	Low	Low	Low	Low
Del Chiaro 2015	Low	Unclear	Low	Low	Low	Low	Low
Harinck 2016/ Konings 2016	Low	Low	Low	High	Low	Low	Low
Kimmey 2002	Low	Low	Low	Low	Low	Low	Low
Ludwig 2011	Low	Unclear	Low	Unclear	Low	Low	Low
Nicholson 2015	Low	Low	Low	Unclear	Low	Low	Low
Poley 2009	Low	Low	Low	Low	Low	Low	Low
Potjer 2013	Low	Low	Low	Low	Low	Low	Low
Sud 2014	Low	Low	Low	High	Low	Low	Low
Vasen 2016	Low	High	Low	Low	Low	Low	Low
Verna 2010	Low	Unclear	Low	High	Low	Low	Low
Zubarik 2011	Low	Low	Low	Low	Low	Low	Low

J.51 Staging

2 Figure 7: Risk of bias and applicability concerns graph: review authors' judgements about each domain presented as percentages across included studies



· - 1

2 Table 4: Risk of bias and applicability concerns summary: review authors' judgements about each domain for each included study

Table 4: RISK of bia		Risk	Indirectness				
Study	PATIENT SELECTION	INDEX TEST	REFERENCE STANDARD	FLOW AND TIMING	PATIENT SELECTION	INDEX TEST	REFERENCE STANDARD
Connor 2005	High	Low	Low	Low	Low	Low	Low
DeWitt 2004	Low	Low	High	High	Low	Low	Low
Doucas 2006	Low	High	Unclear	Low	Low	Low	Low
Fang 2012	Low	Low	Low	Low	Low	Low	Low
Farma 2008	Low	Unclear	Unclear	Unclear	Low	Low	Low
Fischer 2002	Low	Low	Unclear	High	Low	Low	Low
Fristrup 2006	Low	Low	High	High	Low	Low	Low
Furukawa 2008	Low	Low	Unclear	High	Low	Low	Low
Imbriaco 2005	Low	Low	Unclear	Low	Low	Low	Low
Klauss 2007	Low	High	High	Low	Low	Low	Low
Kłęk 2004	Low	Low	Unclear	Low	Low	Low	Low
Koelblinger 2011	Low	Low	Unclear	High	Low	Low	Low
Kwon 2002	Low	Low	High	Low	Low	Low	Low
Lemke 2004	Low	Unclear	Unclear	Low	Low	Low	Low
Liu 2005	Low	Low	High	Low	Low	Low	Low
Maithel 2008	Low	Low	High	Low	Low	Low	Low
Maluf-Fiho 2004	Low	Low	High	Low	High	Low	Low
Mansfield 2008	Low	Low	High	Low	High	Low	Low
Minniti 2003	Low	Low	Unclear	Low	Low	Low	Low
Phoa 2005	Low	Low	Unclear	Low	Low	Low	Low
Roche 2003	Low	Low	Low	Low	Low	Low	Low
Schacter 2000	Low	Low	Unclear	High	Low	Low	Low
Shah 2008	Low	Low	Unclear	High	Low	Low	Low
Shami 2011	Low	Unclear	Unclear	High	Low	Low	Low
Soriano 2004	Low	Low	Low	Low	Low	Low	Low

		Risk	of bias	Indirectness			
Study	PATIENT SELECTION	INDEX TEST	REFERENCE STANDARD	FLOW AND TIMING	PATIENT SELECTION	INDEX TEST	REFERENCE STANDARD
Taylor 2001	High	Low	Unclear	Low	High	Low	Low
Tellez-Avila 2012	Low	Low	Unclear	Low	Low	Low	Low
White 2001	Low	Low	Unclear	Low	Low	Low	Low
Yoneyama 2014	Low	Low	Unclear	Low	Low	Low	Low

1